


Entrance to Student Center East




Walk ahead to see the elevators. Hit 3 to reach the 3^{rd} level of Student Center East. When the doors open turn right to see a long hallway.




Head down the hall. You should see these paw prints on the floor to help lead you to the bookstore. This will serve as a guide



Through the double doors, walk across the bridge to get to Student Center West



After you walk through these double door openings, there is an elevator on the left, but if you walk down the hall you can also find a set of stairs to take you to the 4^{th} floor. On the elevator, hit the 4 button to reach the fourth floor.



When you go up the stairs, you must turn left at the opening.




Collins Street entrance under the bridge





When you enter the doors, turn left and see the elevators on the left.



On the elevator, hit the 4 button to take you to the 4th floor of Student Center West.



When you get off the elevators, turn left to head to 460/462.